Phonak Target 10

Phonak Target/ALPS User Guide

This guide contains details on using Phonak Target/ALPS available in Phonak Target fitting software. Phonak Target/ALPS allows you to enter data via Phonak Target directly into ALPS. This one step process avoids duplicate entry and allows you to manage all relevant Lyric fitting and subscription information in an easy way.

To use Phonak Target/ALPS effectively, make sure your computer has an internet connection.

For every Lyric fitting, Phonak Target will automatically connect you to ALPS. A wizard will guide you through all the necessary steps to complete a successful Lyric fitting. Please note that the Lyric device activation code must be entered the first time Phonak Target is launched.

More information is also be available under Web Help.

Content

Access an existing client in your ALPS account	Create a new client in Phonak Target	2
Tourist case: Device exchange for a tourist client 10 Tourist case: Your client has been refit by a different Authorized Lyric Partner 11 Auto Renewal of a subscription 12 Cancellation of an active subscription 13 Offline fitting and synchronization 14 ALPS home and reports 16 Enhanced log files for support 20	Access an existing client in your ALPS account	6
Tourist case: Your client has been refit by a different Authorized Lyric Partner 11 Auto Renewal of a subscription 12 Cancellation of an active subscription 13 Offline fitting and synchronization 14 ALPS home and reports 16 Enhanced log files for support 20	Device exchange (including ear canal observation)	7
Auto Renewal of a subscription12Cancellation of an active subscription13Offline fitting and synchronization14ALPS home and reports16Enhanced log files for support20	Tourist case: Device exchange for a tourist client	10
Cancellation of an active subscription	Tourist case: Your client has been refit by a different Authorized Lyric Partner	11
Offline fitting and synchronization	Auto Renewal of a subscription	12
ALPS home and reports	Cancellation of an active subscription	13
Enhanced log files for support	Offline fitting and synchronization	14
	ALPS home and reports	16
Information and description of symbols and System Requirements	Enhanced log files for support	20
	Information and description of symbols and System Requirements	20

Create a new client in Phonak Target

To create a new client in Phonak Target:

- 1. Click on [Instruments] and select Lyric devices in [Hearing aids]
- 2. Click on [Lyric configuration] and click on [Select device] to open the Phonak Target/ALPS wizard.



The ALPS button indicates your current connection status:

- Green connected
- Black disconnected

To connect into ALPS, enter your user name and password to log into your Lyric account.

We strongly recommend that you select the [Automatic login] function. This time-saving feature enables you to remain logged into ALPS without the need to reenter your credentials. That only applies if you're not working on a shared workstation.

In case you have forgotten your password, click on the link [forgot password] and change it in www.phonakpro.com directly.

You will be asked to [Add new client to your ALPS account]. Your account information is shown on this screen, that is very helpful for providers working with multiple logins.



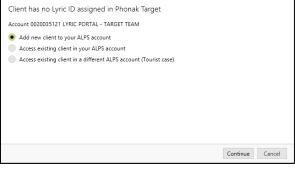
∰ •

Lyric

¢D

ń

<⊅



In case you don't intend to login with the last login shown, choose [Switch login] under the ALPS button and login with another username.



You can now see the client's first and last name, date of birth and gender as entered in Phonak Target.

The additional information (date of birth and gender) is optional. You can uncheck [Submit additional information] if you do not wish to transmit this data.

For new subscriptions you are then asked to confirm that the client understands and gave consent that his/her data will be transferred to Sonova for processing. If the box is not ticked, the fitting cannot continue.

To select the appropriate Lyric device, choose the measured seal size and pick the first device in the list as it is the closest to expire. Devices about to expire within 30 days are marked red.

Please note that expired devices can no longer be fit. To return an expired device, use the [device return process] in ALPS, select the serial number and the reason for device return as "expired" and send it back to Phonak.

Select the measured insertion depth.

Choose the subscription duration you want to create for your client. Make sure to click the check box, in case the customer is using Lyric for the treatment of tinnitus.

Lyric Enter client details First name Last name New Date of birth 0.10.1.1948 Gender ✓ submit additional information I hereby confirm that I fully informed my client that his personal data will be transferred to the hearing aid manufacturer for processing purpose. My client consented to such transfer.

Lyric

ormer device seal size	e: XXL		
Q Serial			Insertion date 14.03.202
Serial#	Model	Seal size XXL 🔻	Insert by
2307NY5EH	Lyric4	XXL	30.03.2023
2307NY5EK	Lyric4	XXL	05.04.2023
2307NY5EL	Lyric4	XXL	05.04.2023
2307NY5EJ	Lyric4	XXL	09.04.2023
2307NY5F2	Lyric4	XXL	13.04.2023
2307NY5EP	Lyric4	XXL	17.02.2024
2307NY5EW	Lyric4	XXL	17.02.2024
2307NY5EV	Lyric4	XXL	17.02.2024
2307NY5EU	Lyric4	XXL	17.02.2024

Lyric	
(R) Select m	easured insertion depth
	nsertion for this ear.
-select- 🔻	
3 mm	
4 mm	
5 mm	
6 mm	
7 mm .	
7 mm 8 mm	
9 mm	
10 mm	
11 mm	
12 mm	
13 mm	
14 mm	
15 mm	Continue Cancel

Lyric					
Select a sul	oscription				
Subscription type	1-year subscription	•			
Payment type	Yearly upfront	•			
Start date	11.11.2019				
Lyric is used fo	r tinnitus treatment				
				Continue	Cancel

Phonak Target confirms the device selection. You can get [More information] about the subscription in this window or choose [Close]. For binaural fittings, you are asked to [Proceed with other side] which leads you directly to selecting another device from your consignment stock.

Below the start and end date of the subscription and actual days
remaining to the trial end date are shown.

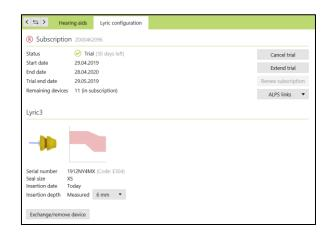
It is now possible to extend a trial once for an amount of 10 days. The new end date will then be shown in Target/ALPS.

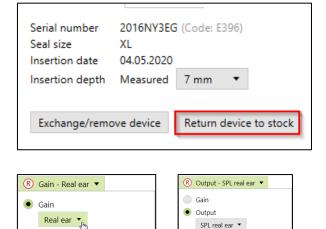
In case a wrong serial number has been chosen, it can be returned to the stock by clicking "return device to stock".

You have the possibility to choose between Gain (Real ear and Coupler 0.4cc) and Output display (SPL real ear and coupler 0.4cc) when fitting Lyric. Click on the [Output] menu to select your desired output curve display. When selecting the output curve display, you may also choose to show or hide the hearing level and UCL.

In case the achieved insertion depth varies from the measured one, a measured and an achieved insertion depth can be entered in [Fitting]. A warning will be shown if the achieved insertion depth is higher than the measured one.







SPL real ear 🔻

Show hearing level and UCL

INSERTION DEPTH	Achieved	12 mm	.0	① Insertion depth validation
VOLUME DOWN				The achieved insertion depth is bigger than the measured insertion depth. → Lyric configuration

Output

By clicking [Save to database] at the end of the session, your fitting data will be synchronized with ALPS.

Close session	
O Choose the Items you would like to save	
Save to database	
Enter optional session note	
	Save Cancel

In case you need to have more notes stored around the patient, fill them in on the new notes section.

A new note can be added and Target allows a "remind me again in next session" function.

All note are then visible under [Client, Notes].

The following reports can be printed from the Print menu:

For Professional:

- Fitting Report
- Lyric Datasheet

For Client:

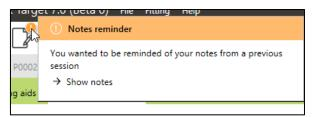
- Hearing Aid Instructions (SoundLync)
- Communication tips
- Diary of observation
- Understanding hearing loss

The curves reports can be printed as follows:

Choose [Setup], [Reports], [Curve type] and choose between Gain or Output. The selected curve type will then be visible on the curve report.



Phonak Target	- - ×
Notes	+ New note
Patient lost his soundlync, replacement needs to be given	
04.05.2020 13:27: Ask patient to get new appointment for renewal	
✓ Remind me again (in next session)	
	Close





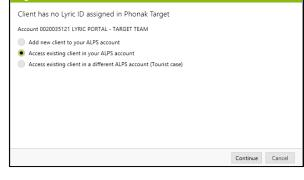


Access an existing client in your ALPS account

If the client exists in ALPS but not in Target (or in case of a first access within a satellite office), you can [Access existing client in your ALPS account].

First, create a new client in Noah and enter the client's data. This will be transferred into Phonak Target. Proceed until you reach the screen where you are asked to add or access an existing client.

Lyric



Enter the correct Lyric ID and/or the first and last names as stored in ALPS.

To retrieve the Lyric ID you can open the ALPS portal in a separate browser or get it from the printed Lyric ID card. Hit search to find P# (Lyric ID).

The Lyric ID has to be entered only if you are connecting an existing client for the first time. When opening the session again, you will automatically be connected to the ALPS data.

By selecting the search button the P# will populate, if the P# does not populate, this means the patient is not an existing patient or the name does not match the ALPS information.

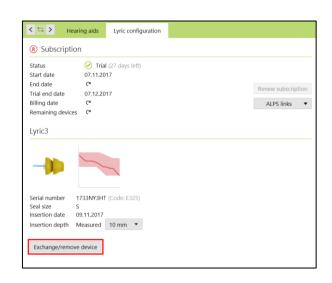
If the data of the client was found, the client subscription information screen will show you all the relevant information.

First name	John	
Last name Lyric ID	Doe	
Date of birth		
Gender	-	Search

Lyric		
Client subscription inform First name John Last name Doe Lyric ID P000087661	nation	
Information	Right	Left
Subscription	Trial 🧭 (20 days left)	No subscription
Start date	06.06.2014	
End date	05.06.2015	
Remaining devices	11	
Device	Lyric3	
Serial number	1406NY0JT	
		Continue Cancel

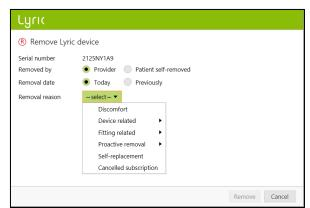
Device exchange (including ear canal observation)

To exchange a Lyric device, please log into Phonak Target/ALPS, go to [Instruments], [Lyric configuration] and click [Exchange/remove device].



Select if the provider or the patient has removed the device and specify the removal date if not today. Choose the corresponding removal reason. The removal reasons are separated into four categories (Discomfort, Device related, Fitting related, Proactive removal, Selfreplacement and Cancelled Subscription).

Hovering over individual removal reasons activates the "tooltips", which gives you more information to help you understand which reason to select.



Remove Lyri	c device	
Serial number	2125NY1A9	
Removed by	💿 Provider 🛛 🔵 Patient self-	removed
Removal date	🖲 Today 📃 Previously	
Removal reason	-select- 💌	
	Discomfort	
	Device related	Device became weak
	Fitting related	No/intermittent response to Sound work
	Proactive removal	Sound artifacts
	Self-replacement	Device cycling
	Cancelled subscription	Dead device

Phonak Target will ask you for the status of the ear canal. You can choose between: [OK for immediate refit], [OK for refit after rest] and [Requires medical referral]. When choosing [OK for immediate refit], the device exchange can happen immediately. In case the ear canal was irritated and needed some rest or a medical referral, the system will inform you accordingly.*

The comments for removal reason and ear canal observation are both optional.

In case [OK for refit after rest] or [Requires medical referral] is chosen, additional details about the state of the ear canal must be chosen. Additionally, if "other reason" is chosen, a comment to give more explanation is required.

Remove Lyric of Alexandre Alexand	device
Serial number	1633H00KR
Removed by Removal date	Today Previously
Removal reason	Discomfort 💌
	Additional details (optional)
Ear canal observation	OK for immediate refit 🔻
	Additional ear canal observation (optional)

Lyric		
Remove Lyric of	device	
Serial number Removed by	1849NY3G3 Provider Patient self-removed	
Removal date	Today Previously	
Removal reason	Disconfort Additional details (optional)	
Ear canal observation Additional details	Requires medical referral 💌	
Additional details	Redness of tissue Excess fluid collection on tissue Swelling of clotted blood below tissue (bruise) Sore or ulceration of tissue ►	Remove Cancel
	Medial bulge/growth Blood/Bleeding Cerumen management Other reason	- Cancel

To remove a second device, click on [Proceed with other side]. There are some reasons (scheduled removal, near end of device life and clinical proactive removal) that will give the second side the same reason as a default but it can be changed if the removal reason is different.

*If you have chosen [OK for refit after rest] or [Requires medical referral], Phonak Target will inform you on the main screen.

Lyric	
Successfully removed	
Device successfully removed. Print return form	
C Print return form	

Select device

OK for refit after rest (13.11.2017)

Redness of tissue - Mild

Before you can exchange a device, it is mandatory to confirm that the [Ear is ok for immediate fit].

Serial number Removed by	1736NYHCG Provider Patient self-removed
Removal date	Today Previously
Removal reason	Discomfort 💌
	Additional details (optional)
Ear canal observation	OK for immediate refit 💌
	Additional ear canal observation (optional)

After confirming the ear is OK for immediate fit, choose another Lyric device to exchange.

		-	1
	•		c

(R) Select Lyric device from consignment stock

🔍 Serial 🔋		1	nsertion date 16.06.2014
Serial#	Model	Seal size M 💌	Insert by
1406NY0JV	Lyric3	М	08.05.2015
1406NY0JN	Lyric3	М	08.05.2015
1406NY0K0	Lyric3	М	08.05.2015
1406NY0JX	Lyric3	М	08.05.2015
1406NY0JJ	Lyric3	М	08.05.2015
1406NY0JH	Lyric3	М	08.05.2015
1406NY0JM	Lyric3	М	08.05.2015
1406NY0JK	Lyric3	М	08.05.2015

The comments you entered are saved under [Client, Notes].

\oplus	<u>ۈ</u> لە	
Fittin	g	
	Notes	80
	Enter new session note	0
	16.06.2014 13:57: ECO Right: OK for refit after rest.	T
	ECO Right: OK for refit after rest. Ear canal observation after device removal. Ear canal is a bit irritated.	
	16.06.2014 13:56: ECO Left: OK for immediate refit.	
	16.06.2014 13:55: ECO Right: OK for immediate refit.	

Please note that if the device has been worn longer than 30 days, the [Easy Refit] is enabled and will show default values:

- -Removed by provider
- -Removed today
- -Removal reason: scheduled removal
- -Ear canal observation: "ok for immediate refit"

Click [Remove] and then choose a new device accordingly. In case the criteria doesn't match the default value, please change it and continue.

Lyric	
(L) Remove Lyric of	levice
Serial number Removed by Removal date	1836NY212 Provider Patient self-removed Today Previously
Removal reason	Scheduled removal Additional details (optional)
Ear canal observation	OK for immediate refit Additional ear canal observation (optional)
	Remove Cancel

Tourist case: Device exchange for a tourist client

If you need to exchange a Lyric device for a client who was originally fit by another Authorized Lyric Partner, you need to get access to the fitting data of that client's ALPS fitting data. To do so you need the client's individual Lyric ID.

To start the tourist case, proceed as you would with a new client. Log into your ALPS account and select [Access existing client in a different ALPS account] (Tourist case)].

Enter the client's Lyric ID, and check if the name is displayed correctly (as printed on the Lyric ID card). Proceed with the exchange of the device , and adjust the fitting parameters if necessary. If the patient doesn't know their Lyric ID, it can be obtained by calling Lyric customer service.

Lyric

<u> </u>	
Lyric client	
First name	John
Last name	Doe
Lyric ID	P000087661
Date of birth	-
Gender	-
(i)	
Please cor	tact Lyric customer support if the client's Lyric ID is unknown.
	Continue Cancel

Lyric

Client has no Lyric ID assigned in Phonak Target Account 0020035121 LYRIC PORTAL - TARGET TEAM Add new client to your ALPS account Access existing client in your ALPS account (Tourist case) Access existing client in a different ALPS account (Tourist case) Session data in Phonak Target will be updated from ALPS.

Tourist case: Your client has been refit by a different Authorized Lyric Partner

If your client has been refit by a different Lyric Provider, you will be alerted that there is a mismatch between ALPS (tourist fitter) and Phonak Target (your fitting). This indicates that the serial number has been changed.

By clicking [Continue] the system will synchronize the newest serial number.

Lyric		
 Data conflict 	between ALPS and Phonak Target	
First name John Last name Doe Lyric ID P0000	187661	
Device data in AL	PS and Phonak Target do not match:	
Information	Right	Left
Subscription	Trial 🧭 (20 days left)	Trial 🧭 (30 days left)
ALPS	1406NY0YG (Tourist exchange)	No serial number
Target	No serial number	No serial number
Action	 Serial number will be updated in Phonak Target 	
Press "Cancel	" to resolve the conflicts manually.	Continue Cancel

If the tourist Lyric fitter also changed the fitting parameters, a fitting parameter mismatch will be shown. You can solve the conflict by choosing the preferred option.

Please note that the ALPS data is the most up to date information from the tourist fitter and Phonak Target data is the data you entered yourself before the tourist fitting.

Lyric	
Fitting parameter mismatch!	
Fitting parameters stored in ALPS and Phonak Target de	o not match.
R Right	() Left
() Resolve conflict	\odot
Use Phonak Target data Last updated 16.06.2014 13:57 Use ALPS data (newer) Last updated 16.06.2014 14:05 Updated by tourist fitter.	Fitting parameters are identical
Clicking "Continue" will resolve the conflict. Press "Cancel" to resolve the conflict manually.	Continue Cancel

Auto Renewal of a subscription

Two months before the subscription expires, you'll get a renewal pop-up in Target/ALPS, that informs you when the subscription is up for automatic renewal.

Once the subscription is up for renewal, it will automatically be renewed for another year with the same payment method as chosen in the active subscription.

In case that is not wished by the customer, you still have the following choices before the subscription is automatically renewed:

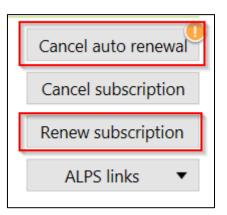
1. Renew the subscription and choose another length of subscriptions (where applicable)

2. Cancel the renewal of the upcoming subscription

1 Automatic renewal

The subscription is due for auto renewal as soon as the end date is reached. The renewal will be for a 1 year period with the same payment method as currently chosen in the active subscription. Any other changes to the subscription will need manual adjustment by clicking on "Renew subscription".

If no renewal is requested by the customer, click "Cancel auto renewal" before expiration date of the subscription.



Lyric	
Current status	nt subscription Active (17 days left) 6.12.2019
New subscripti Subscription type	1-year subscription 🔹
Payment type	-select - Vearly upfront Monthly upfront
	Continue Cancel

In case the customer doesn't want to renew the subscription any more, then it is mandatory to enter a non-renewal reason that is given when entering a cancellation of the upcoming subscription.

The renewed subscription will automatically be an active subscription without a trial.

R Cancel automatic subscription renewal Active (17 days left) Current status 06.12.2019 End date Cancellation reason -select - • Likes Lyric but too expensive Discomfort Medical reasons or ear health issue Early device removal Feedback Sound quality issues Occlusion Needs more power/gain Continue Cancel Prefers self-insertion/removal

Cancellation of an active subscription

If there is a need to cancel an active subscription, you can do so by clicking [Cancel subscription] on the Lyric configuration screen.

The system will make you aware that you are about to cancel an active subscription. To proceed, choose the corresponding cancellation reason and click Continue. The cancellation request will be sent to Phonak.

< ≒ >	Hearing aids	Lyric configuration	
Subscription	n		
Status	Active 🧭 (237 d	ays left)	
Start date	17.02.2014		Cancel subscription
End date	16.02.2015		Renew subscription
Trial end date	19.03.2014		
Remaining devices	7 (in subscription		ALPS links

Lyric			
Cancel currer Current status End date	nt subscription 🔗 Active		
() You are about to	cancel an active subscription!		
Cancellation reason	-select- • Likes Lyric, but too expensive Prefers self-insertion/removal Refit inconvenience Discomfort Ear canal appearance Speech intelligibility Feedback	∾	
	Occlusion		Continue Cancel
	Early device failure Sound quality Migration		
	Patient deceased		

Offline fitting and synchronization

There might be occasions where you have a client set up via Phonak Target/ALPS, however, due to various reasons (such as temporarily no internet connection or computer problems) you will have one or more sessions where you have to work offline. This means that the new data you have in Phonak Target is not synchronized with ALPS.

Remove Lyric of Contract Co	device
Serial number	1633H00L5
Removed by	 Provider Patient self-removed
Removal date	Today Previously
Removal reason	Discomfort 💌
	Additional details (optional)
Ear canal observation	OK for immediate refit 💌
	Additional ear canal observation (optional)
Not connected to	ALPS. All changes will be synchronized later.

Removing a device in offline mode works the same way as in removing a device in online mode.

You are now asked to select a new device.

Lyric configuration	
Successfully removed	
R Device successfully removed.	
	Select new device Close

Enter the serial number as well as the code that is shown on the Lyric package. Enter the measured insertion depth. If needed, the fitting parameters can be changed.

Once the internet connection problem is resolved and you are able to use Phonak Target/ALPS again, you will be notified by an orange exclamation point [Fitting not saved to ALPS] message for each patient

that was fit offline.

Lyric config	uration	
🛞 Enter de	vice information	
Serial number	1633H00L8	
Code	E396	
Model	Lyric3	
Seal size	XL	
(i) Not conne	cted to ALPS. All changes will be synchronized later.	
		Select Cancel

		Lyric ID P000149579
Session	11 26.10.2016 10:17	
®		0
	No audiogram	No audiogram
-))	Lyric SN: 1633H00L8	No hearing instrument

As soon as Phonak Target has started connecting into ALPS again, it will automatically synchronize the offline sessions.

A green check mark will indicate that the synchronization has been successful.

After an offline fitting, logs on your desktop are available.

(!)	Synchronize offline	e changes			
	Change	Serial number	Date	Reason	Sync status
R	Removal	1733NY3HJ	13.11.2017	Discomfort	Pending
R	Insertion	1733NY2YW	13.11.2017		Pending
R	Removal	1733NY2YW	13.11.2017	Discomfort	Pending

× .	Synchronize of	fline changes			
	Change	Serial number	Date	Reason	Sync status
R	Removal	1633H00L5	26.10.2016	Discomfort	Synced
R	Insertion	1633H00L8	26.10.2016		Synced

ALPS home and reports

There are some actions that require a direct link to ALPS:

- Open ALPS
- Client details
- Device details
- Print Lyric ID card
- Reports

Alternatively, ALPS can also be opened via Phonakpro.com.

€						
Con	nnected (TargetDE1)					
Swi	Switch login					
Refi	resh subscription information					
Sho	w offline changes					
←]	Open ALPS					
÷	Client details					
←]	Device details					
÷	Print Lyric ID card					
←	Reports					

On the [Home Screen] you have an overview over:

- Inventory Audit
- Trials about to expire within 7 days
- Subscriptions about to expire within 90 days
- Devices to expire within 120 days

					Dh	on	ak Ly	ric™					
						UII	ак су	nc					
	Home	Clier	t Stock :	Subscrip	ptions Devic	e Reti	im		Q Such.				Target Tentoor DE1 +
							Dear Lyric Provider Thilocene to ALPS						
							1)-						
			Xielieip ywa to manage	your lipsic basi	inen with ALPS (Authori	red Lyxic Pa	rtuer System) ALPS pro	ides you with an	artenien oner ynar i	Seets, stock and s	haciptions.		
						0	pen investory Audit						
Trials to	expire within the next	7 days:											
	Trial and date T	~	Subscription no	~	Lorde ID	v	Client	V Client L	art Name 🐪	564	~	State	
	10/21/2021		2008569514		P000221664		Stocke	Lyric		R		Ind	
	10/21/2021		2004569515		P000221664		Stocke	Lysic		L		Teal	
	10/29/2021		2000069516		P000221665		Rape	Haber		R		Test	

The section [Client] does give you an overview over all your clients. By clicking on the first name (marked in blue), you'll get to a level where you see:

- Print Lyric ID
- Subscription of that client
- Renew Subscription(s)
- Remove Devices (needed when cancelling the subscription)
- Client details (such as fitting parameter)

By clicking on the blue subscription number, more details about the subscription are shown:

- Terms and Conditions
- Cancel Subscription
- Device History

When clicking on the blue device number, this information is available:

- Device State
- Device Code, Warranty & Use By Date
- Subscription/Insertion
- Removal and Return Information

The [Stock] overview shows all devices in the respective account, sorted by device size. That list can also be exported to Excel.

				O, SHEARING THE
First same 🕈 🛛 🗸 🗸	Last name 🗸 🗸	Lyric ID 🗸 🗸	Patient Since 🗸 🗸	Phonak account number 🛛 🗸
03-Sep-2021	03-Sep-2021	P000221638	1. year	0020074643
1407	TC	P000187886	4. year	0020074643
1407 changed	TC	P000087888	4. year	0020074643
7.1.9	Bimodal	P000221645	1. year	0020074643
	84	P000221629	1. year	0020074643
		P000221686	1. year	0020074643
Abba	Abass	P000003394	2. year	0020074643
ALPS	Test	P000221620	1. year	0020074643
Alpi	Lynie	P000221621	1. year	0020074643
Alps	Lynic	P000217657	2. year	0020074643
alge	alps	P000217942	1. year	0020074643
ANDI	ANDI	P000221690	1. year	0020074643
Anonymized19350101	Anonymized19350311	P000218319	1. year	0020074643

Subscription no 2000569483		State Trial		
Cliest Check		Side R		
Terms and Condition				
Subscription type 1-yr subscription		Trial and data 10/7/2021		
Payment modality Yearity upfront		Start date 9/7/2021		
Billing Date		End date		
Cascellation date		Remaining devices 7		
Canoditation date				4

o ^o Device 2132NY6TN	
State Short description In use Lvnic4 (XS)	
Account Lyric-Testkonde #3	Warranty date 10/7/2021
Serial number 2132NY6TN	Use by 8/13/2022
Device Code F306	
Subscription / Insertion	
Subscription Z000569483	Insertion date 9/7/2021
Removal	
Removal Reason	Removal date
Removal Comment	
Return	
Return reason	Return Date

			Pł	ionak Lyric
Ho	me Client <u>Sta</u>	ock Subscri	iptions Devi	ce Return
Report: Ac Availat	counts with Devices ole Stock Detailed			
Total Records				
Device size †	Device: Serial number	Material number	Short description 💌	Use by
L (6)	2132NY941	078-0064	Lyric4 (L)	8/13/2022
	2132NY945	078-0064	Lyric4 (L)	8/13/2022
	2132NY946	078-0064	Lyric4 (L)	8/13/2022
	2132NY948	078-0064	Lyric4 (L)	8/13/2022
	2132NY943	078-0064	Lyric4 (L)	8/13/2022
	2132NV94C	078-0064	Lyric4 (L)	8/13/2022
M (3)	2132NY8AY	078-0063	Lyric4 (M)	8/13/2022
	2132NV8C0	078-0063	Lyric4 (M)	8/13/2022
	2132NY8C4	078-0063	Lyric4 (M)	8/13/2022
S (3)	2132NV7JY	078-0062	Lyric4 (S)	8/6/2022
	2132NV7KA	078-0062	Lyric4 (S)	8/6/2022
	2132NY7KC	078-0062	Lyric4 (S)	8/6/2022
XL (6)	2132NY9WK	078-0065	Lyric4 (XL)	8/6/2022
	2132NY9WE	078-0065	Lyric4 (XL)	8/6/2022
	2132NY9WF	078-0065	Luric4 (XL)	8/6/2022

Under [Subscriptions], all subscriptions with all states can be found. When working in a satellite office that is connected in the system, then all clients are visible but separated by account number. That list can be exported to Excel.

Account Subscrip	dusers with Subscription itions	1							0, 0	Add Over.	7 110
Tetal Records 75											
Phonak account number 1	Account Name 1	Subscription on (*)	Epric ID (*	fintnase 💌	Last name (*	Start date + (*	find date (*	Side (*)	State (*	Subscription type 🔄	Payment re
0020034643 (75)	(gre-Testlands #2 (25)	2000569599	3000221704	test	despirk	10/20/2021		£	Trail	1-yr subscription	Yearly uptro
		2000569560	P000221725	leite	Appal	10/20/2021		8	Trial	1-pradacription	Yearly uptro
		2000568551	P000221706	loe	Doe	10/20/2021		8.	Teal.	1-pradacription	Yearly up the
		2000149335	9000221700	Tasting	501	10/10/2021	10/18/2022		Trial	Tryt subscription	Yearly uptra
		2000569536	P000221701	Richha	Uljepist	10/15/2021	10/16/2022		Cancellation in trial	1-je subscription	Vesity upho
		2000049937	#000221701	Cristina .	Libepost	10/19/2021		Λ	Appue	1-pradecription	Yearly up to
		2000549550	P000221755	Refail	Schwartz	10/19/2021	10/16/2022	8	Trai	T-pr subscription	Veerly up to
		2000569334	P000221689	Harst	Hubecher	10/18/2021		A.	Trail	1-pradacription	Yearly upho
		2000589540	P000221664		Fester .	10/14/2021		8	Trail	1-yr subscription	Vesity uptio
		2000549547	3000221664	Frendiska	Bester	10/14/2021		k	Teat	1-productorian	Yearly upfror
		2000569548	P000221685	Struke Test	1378	10/14/2021		8	Trai	1-yr subscription	Marthly
		2000549537	P000221665	ester	bitive.	10/7/2021		8. L	Trat	1-praubscription	Monthly
		2000069330	P000221685	estart	zitue	10/7/2021		43	Trail	1-yr subscription	Manthy
		2000149139	P0002211688		6556	10/7/2021		8	Trial	1-pr subscription.	Yearly uplate

The [Device Return] section allows you to return devices to Phonak that are either

- New (overstock)
- Dead on arrival
- Wrong deliver
- Expired

Choose the devices that need to be returned to Phonak. Click on the respective device and choose a return reason. Click select and then print a return form that can be sent with a device to return (if needed).

				on the respective devic ith a device to return (if		a return reason.
	o titeli print a reto.	in total that can be	Jun III II	iai a device to retain (ii	necoco).	
D	evice retu	rn				
		Return Reason	None			
	Serial number	Device size	Side	Short description	Use by	
	2132NY7JY	S	R/L	Lyric4 (S)	8/6/2022	
	2132NY7KC	S	R/L	Lyric4 (S)	8/6/2022	
	2132NY7KA	S	R/L	Lyric4 (S)	8/6/2022	
	2132NY9WK	XL	R/L	Lyric4 (XL)	8/6/2022	
	2132NY9WD	XL	R/L	Lyric4 (XL)	8/6/2022	
	2132NY9WC	XL	R/L	Lyric4 (XL)	8/6/2022	
	2132NY9WG	XL	R/L	Lyric4 (XL)	8/6/2022	
	2132NY9WF	XL	R/L	Lyric4 (XL)	8/6/2022	
	2132NY9WE	XL	R/L	Lyric4 (XL)	8/6/2022	
	2132NY941	L	R/L	Lyric4 (L)	8/13/2022	2
	2132NY94C	L	R/L	Lyric4 (L)	8/13/2022	2
	2132NY943	L	R/L	Lyric4 (L)	8/13/2022	2
	2132NY948	L	R/L	Lyric4 (L)	8/13/2022	2
	2132NY946	L	R/L	Lyric4 (L)	8/13/2022	2
	2132NY945	L	R/L	Lyric4 (L)	8/13/2022	2
	2132NY8AY	м	R/L	Lyric4 (M)	8/13/2022	2
	2132NY8C0	м	R/L	Lyric4 (M)	8/13/2022	2
	2132NY8C4	м	R/L	Lyric4 (M)	8/13/2022	-

Under your name, there are the following sections:

- Home
- My Profile
- My Account
- Logout



		My Account			
		Logout	_		
ſ	My So	ettings			
	Location				

Home

My Profile

Under [My Account] you can choose your current location (when working in different locations).

In case you'd like to get a weekly e-mail about the trials, subscriptions and stock about to expire, you can fill in up to five e-mail addresses. Also, choose how many months before expiration of the subscriptions you'd like to get a notification. For satellite offices, a report with a full overview over all offices can also be requested by ticking the box.

The [Dashboard] gives you an indication about how your business is doing. Explanation is found in more details in the legend within the dashboard.

The [Device Analysis Form] and the end-user contract templates can be downloaded.

The [Search] field does allow you to search data such as subscription, client names, devices etc. directly.

sur current account is:					
0220074643 pric-Testhunde #3 fusterstralle 1 Ituttgan 70736					
Please choose one	account. Phonak account number	Account Name	Address	City	Zip code
	0020074643	Lpric-Testhunde #3	Muslevshalle 1	Stuttgart	70736
		Seberat			

lotification Settings	
Account Name	Lysic-Testhande #3
Notification E-Mail 1	Homer schoolska@geer1
Notification E-Mail 2	therese ordel@parx.com
Notification E-Mail 3	kvistina Elijoquist@phonak.cc
Notification E-Mail 4	
Notification E-Mail 5	
Expiration Notification Time	1 month ¥
Notification Report Satellite Offices	
	Save .

Success Rate 4 % / TSR national 25 00 % wards developed and the set of the s	
Forms to Download	

Q Search.

Enhanced log files for support

If you encounter a problem with Phonak Target, enhanced logging can help our Target software support team to find out the root cause.

Please save the log files on your desktop and/or send them by e-mail to your Lyric contact.

	Hel	p	
1	←]	Web help F1	
	÷	PhonakPro	
7	€]	Pediatric tools	Ē
:		Remote access	Reports
		Desktop fitting guides 🕨	
þ		Cable overview	
		Delete all updates	
þ		Log files	Send by email 🛛 🖣
y		About DSL v5a	Save to desktop
y		About Phonak Target	Save to

Information and description of symbols and System Requirements

Information and the description of symbols and an overview of system requirements can be found in the Phonak Target User Guide

This user guide is applicable for Target 10.0 and later subversions of Target 10.0 fitting software. For previous versions of the fitting software user guide contact your local Phonak representative.



EC Sonova AG • Laubisrütistrasse 28 •



Sonova Deutschland GmbH Max-Eyth-Str. 20 70736 Fellbach-Oeffingen • Germany





CH-8712 Stäfa • Switzerland